# HAWK



### OX Hawk: At a Glance

- · Decodes/second: up to 60
- Read Range: 1" (30 mm) to Infinity
- · Liquid Lens Autofocus & Modular Zoom
- · Optional C-Mount Lens Model Available
- · Integrated Ethernet Networking
- · Configuration Options: 0.4MP CMOS or 1.3MP CCD



ESP® Easy Setup Program: Single-point software solution provides quick and easy setup and configuration of all Microscan readers.



EZ Button: This performs reader setup and configuration with no computer required.



Visible Indicators: Performance indicators include "good read" green flash and LEDs.



QX Platform: Provides simple connectivity, networking, and high performance decoding.

For more information on this product, visit www.microscan.com.

### **QX Hawk: Available Codes**

Linear



Postal Codes

Halalalllaadill

Stacked















# Flexible, Industrial **Imager for Auto ID**

The QX Hawk is the world's first imager to be fully integrated with liquid lens technology, enabling infinite focus flexibility. Bridging the gap between ease of use and performance. the QX Hawk features optional C-mount lens design, a high resolution modular optical zoom system, aggressive X-Mode decoding, and simple plug and play connectivity. The QX Hawk imager easily reads any barcode or 2D symbol, including challenging 2D direct part marks (DPM), in any environment, within seconds of installation.

### **Decode Any Symbol**

Using best-in-class X-Mode decode algorithms, the OX Hawk consistently captures everything from low contrast, damaged, or otherwise challenging direct part marks, to a high density 3.3 mil Data Matrix, to a very large linear barcode.

### **Powerful Performance**

The QX Hawk is powered by a dual core ARM/DSP processor to allow both high speed image capture and real time configuration and communication. The embedded processing, combined with three high speed inputs/outputs directly from the reader, enable the QX Hawk to provide line level control functions.

### Ease of Use

In addition to a compact size for flexible positioning, the QX Hawk includes visible LED indicators, targeting laser pattern, "good read" green flash, and an EZ button for instant setup and configuration.

### **Advanced Optical System**

The integrated optics design includes a high resolution modular optical zoom system that enables the QX Hawk to read marks at distances from 20 mm to 2 m and beyond. Combined with patent pending liquid lens autofocus, the QX Hawk can easily cover almost any auto ID application.

### **Ethernet Protocols**

Integrated Ethernet protocols are included for high speed communication.

### **Rugged Design**

The QX Hawk features a rugged industrial design with a cast alloy IP65/67 enclosure and M12 connectors.

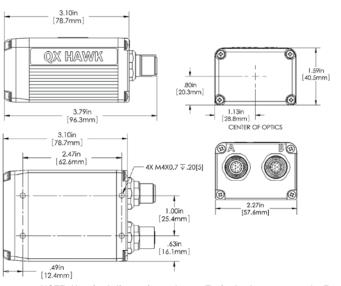
### **Application Examples**

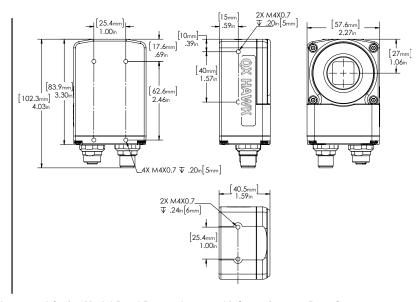
- · Printed circuit boards
- · Electronics and semiconductor manufacturing
- Automotive
- Aerospace
- · Medical devices

MICROSCAN.

### QX HAWK FLEXIBLE, INDUSTRIAL IMAGER

SPECIFICATIONS AND OPTIONS





NOTE: Nominal dimensions shown. Typical tolerances apply. For Integrated Optics Model Read Range charts and information, see Page 3.

**CONNECTOR B** 

Trigger Input Common

422/485 TxD (+) 422/485 TxD (-) 422/485 RxD (+)

422/485 RxD (-)

M12 12-pin socket:

### **MECHANICAL (INTEGRATED OPTICS)**

Height: 1.59" (40.5 mm) Width: 2.27" (57.6 mm) Depth: 3.79" (96.3 mm) Weight: 10 oz. (280 g)

### **MECHANICAL (C-MOUNT OPTICS)**

Height: 4.03" (102.3 mm) Width: 2.27" (57.6 mm) **Depth:** 1.59" (40.5 mm) Weight: 11 oz. (320 g)

### **ENVIRONMENTAL**

Enclosure: Die-cast aluminum, IP65/67 rated CMOS Operating Temperature: 0° to 50° C

(32° to 122° F)

CCD Operating Temperature: 0° to 45° C

(32° to 113° F)

Storage Temperature: -29° to 70° C

(-20° to 158° F)

Humidity: Up to 90% (non-condensing)

### **COMMUNICATION INTERFACE**

Interface: RS-232/422/485 or Ethernet

### **CE MARK**

**General Immunity for Light Industry:** EN 55024: 1998 ITE Immunity Standard **Radiated and Conducted Emissions of ITE** Equipment: EN 55022:98 ITE Disturbances

### **LIGHT SOURCE (INTEGRATED OPTICS)**

Type: High output LEDs



### **SYMBOLOGIES**

2D Symbologies: Data Matrix (ECC 0-200), QR Code, Micro QR Code, Aztec Code Stacked Symbologies: PDF417, Micro PDF417, GS1 Databar (Composite & Stacked) Linear Barcodes: Code 39, Code 128, BC 412, 12 of 5, UPC/EAN, Codabar, Code 93, Pharmacode, PLANET, PostNet, Japanese Post, Australian Post, Royal Mail, Intelligent Mail, KIX

### **READ PARAMETERS**

Pitch: ±30° Skew: ±30° Tilt: 360°

CMOS Decode Rate: Up to 60 decodes per second CCD Decode Rate: Up to 20 decodes per second Focal Range: 1" (33 mm) to ∞ (liquid lens auto-

focus)

### PIN ASSIGNMENTS **CONNECTOR A**

M12 12-pin plug:



Pin /	Assignment		Pin A	Assignment
9	Host RxD	1	9	TxD/RTS
10	Host TxD		10	RxD/CTS
2	Power		2	Power
7	Ground		7	Ground
1	Trigger		1	Trigger
8	Input Common		8	Input Comr
3	Default		3	Terminated
4	New Master		4	Input 1
5	Output 1		5	422/485 T
11	Output 2		11	422/485 T
6	Output 3		6	422/485 F
12	Output Common		12	422/485 F

## **ETHERNET** CONFIGURATION

**CONNECTOR B** M12 8-pin socket:



### Pin Assignment

1	Terminated
2	Terminated
3	Terminated
4	TX (-)
5	RX (+)
6	TX (+)
7	Terminated
8	RX (-)

### **INDICATORS**

LEDS: Read Performance, Power, Read Status, Network activity, I/O Beeper: Good read, match/mismatch, noread, serial command confirmation, on/off

INTEGRATED OPTICS MODEL ONLY:

Green Flash: Good read Red X: Symbol locator

### **LIGHT COLLECTION OPTIONS**

Progressive scan, square pixel.

Shutter: Software adjustable 10 µs to 1/60 second

Sensor: 1/3 inch

WVGA: CMOS, 752 by 480 pixels, up to 60 fps **SXGA: CCD,** 1280 by 960 pixels, up to 20 fps

### LASER LIGHT (INTEGRATED OPTICS)

Type: Laser diode

Output Wavelength: 655 nm nominal Operating Life: 50,000 hours @ 25° C Safety Class: Visible laser: Class 1

Complies with 21 CFR 1040.10 and 1040.11 except for deviation pursuant to Laser Notice No. 50, LASER PRODUCT

### **PROTOCOLS**

Point-to-Point, Point-to-Point w/RTS/CTS, Point-to-Point w/XON/XOFF, Point-to-Point w/RTS/CTS & XON/XOFF, Multidrop, Daisy Chain, User-Defined Multidrop, Ethernet TCP/IP, EtherNet/IP

### **ELECTRICAL**

CMOS Power Requirement: 5-28 VDC, 200 mV p-p max ripple, 135 mA at 24 VDC (typ.) CCD Power Requirement: 5-28 VDC, 200 mV p-p max ripple, 170 mA at 24 VDC (typ.)

### DISCRETE I/O

Input 1/Trigger/New Master: Bi-directional, optoisolated, 4.5-28V rated, (13 mA at 24 VDC) Outputs (1, 2 & 3): Bi-directional, optoisolated, 1–28V rated, (I $_{\rm CE}$  <100 mA at 24 VDC, current limited by user)

### **SAFETY CERTIFICATIONS**

CDRH, FCC, UL/cUL, CE, CB, BSMI (compliant)

### **ROHS/WEEE COMPLIANT**

### ISO CERTIFICATION

Certified ISO 9001:2008 Quality Management System

@2013 Microscan Systems, Inc. SP064H 02/13 Read Range and other performance data is determined using high quality Grade A symbols per ISO/IEC 15415 and ISO/IEC 15416 in a 25° C environment. For application-specific Read Range results, testing should be performed with symbols used in the actual application. Microscan Applications Engineering is available to assist with evaluations. Results may vary depending on symbol quality. Warranty-For current warranty mation on this product, please visit www.microscan.com/warranty

# MICROSCAN.

Microscan Systems Inc. Tel 425 226 5700 / 800 251 7711 Fax 425 226 8250

Microscan Europe

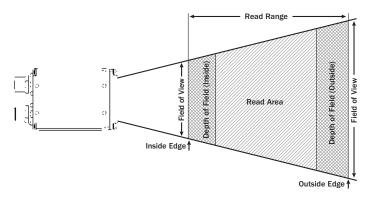
Tel 31 172 423360 / Fax 31 172 423366 Microscan Asia Pacific

### Tel 65 6846 1214 / Fax 65 6846 4641

www.microscan.com Product Information: info@microscan.com Technical Support: helpdesk@microscan.com

## QX HAWK FLEXIBLE, INDUSTRIAL IMAGER

### SPECIFICATIONS AND OPTIONS



### INTEGRATED OPTICS MODEL: CMOS MODULAR ZOOM OPTICS

Inches (mm)



Narrow-bar-width		Read Range	Field of View		Depth of Field	
1D	2D	(using autofocus)	At Inside Edge	At Outside Edge	Inside Edge	Outside Edge
0.0033 (0.08)	0.005 (0.13)	1 to 6 (25 to 152)	0.53 (13)	1.8 (46)	0.2 (5)	0.8 (20)
0.0075 (0.19)	0.010 (0.25)	1 to 14 (25 to 356)	0.53 (13)	3.5 (89)	0.8 (20)	2.5 (64)
0.0150 (0.38)	0.020 (0.51)	2 to 29 (51 to 737)	0.53 (13)	7.5 (191)	1.5 (38)	9 (229)
0.0350 (0.89)	0.050 (1.27)	3 to 60 (76 to 1524)	1.03 (26)	15.5 (394)	7 (178)	50 (1270)
0.0660 (1.67)	0.100 (2.54)	6 to 96 (152 to 2438)	1.08 (27)	25 (635)	9 (229)	65 (1651)



Narrow-bar-width		Read Range	Field of View		Depth of Field	
1D	2D	(using autofocus)	Inside Edge	Outside Edge	Inside Edge	Outside Edge
0.0033 (0.08)	0.005 (0.13)	1 to 3 (25 to 76)	0.83 (21)	1.8 (46)	0.4 (10)	0.8 (20)
0.0075 (0.19)	0.010 (0.25)	1 to 6.5 (25 to 165)	0.83 (21)	3.5 (89)	0.8 (20)	1.8 (46)
0.0150 (0.38)	0.020 (0.51)	1 to 16 (25 to 406)	0.83 (21)	8.3 (211)	2 (51)	8.5 (216)
0.0350 (0.89)	0.050 (1.27)	2 to 32 (51 to 813)	1.3 (33)	16.4 (417)	3 (76)	21.5 (546)



Narrow-bar-width		Read Range	Field of View		Depth of Field	
1D	2D	(using autofocus)	Inside Edge	Outside Edge	Inside Edge	Outside Edge
0.0075 (0.19)	0.010 (0.25)	1 to 5 (25 to 127)	1.3 (33)	4.1 (104)	1.5 (38)	2 (51)
0.0150 (0.38)	0.020 (0.51)	1 to 9.5 (25 to 241)	1.3 (33)	7.5 (191)	2 (51)	6 (152)
0.0350 (0.89)	0.050 (1.27)	1 to 23.5 (25 to 597)	1.3 (33)	18.3 (465)	3.8 (97)	19 (483)

NOTE: Read ranges are for specific element sizes as listed in the tables. Read ranges can extend to an infinite distance beyond the tables by increasing element sizes.

### INTEGRATED OPTICS MODEL: CCD MODULAR ZOOM OPTICS

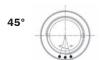
Inches (mm)



	Narrow-bar-width		Read Range	Field of View		Depth of Field	
Г	1D	2D	(using autofocus)	At Inside Edge	At Outside Edge	Inside Edge	Outside Edge
Г	0.002 (0.05)	0.0033 (0.08)	1 to 6 (25 to 152)	0.53 (13)	1.8 (46)	0.2 (5)	0.8 (20)
	0.005 (0.13)	0.0075 (0.19)	1 to 14 (25 to 356)	0.53 (13)	3.5 (89)	0.8 (20)	2.5 (64)
	0.010 (0.25)	0.0150 (0.38)	2 to 29 (51 to 737)	0.53 (13)	7.5 (191)	1.5 (38)	9 (229)
Г	0.020 (0.51)	0.0300 (0.76)	3 to 60 (76 to 1524)	1.03 (26)	15.5 (394)	7 (178)	50 (1270)
	0.040 (1.02)	0.0600 (1.52)	6 to 96 (152 to 2438)	1.08 (27)	25 (635)	9 (229)	65 (1651)



Narrow-bar-width		Read Range	Field of View		Depth of Field	
1D	2D	(using autofocus)	Inside Edge	Outside Edge	Inside Edge	Outside Edge
0.002 (0.05)	0.0033 (0.08)	1 to 3 (25 to 76)	0.83 (21)	1.8 (46)	0.4 (10)	0.8 (20)
0.005 (0.13)	0.0075 (0.19)	1 to 6.5 (25 to 165)	0.83 (21)	3.5 (89)	0.8 (20)	1.8 (46)
0.010 (0.25)	0.0150 (0.38)	1 to 16 (25 to 406)	0.83 (21)	8.3 (211)	2 (51)	8.5 (216)
0.020 (0.51)	0.0300 (0.76)	2 to 32 (51 to 813)	1.3 (33)	16.4 (417)	3 (76)	21.5 (546)



Narrow-bar-width		Read Range	Field of View		Depth of Field	
1D	2D	(using autofocus)	Inside Edge	Outside Edge	Inside Edge	Outside Edge
0.005 (0.13)	0.0075 (0.19)	1 to 5 (25 to 127)	1.3 (33)	4.1 (104)	1.5 (38)	2 (51)
0.010 (0.25)	0.0150 (0.38)	1 to 9.5 (25 to 241)	1.3 (33)	7.5 (191)	2 (51)	6 (152)
0.020 (0.51)	0.0300 (0.76)	1 to 23.5 (25 to 597)	1.3 (33)	18.3 (465)	3.8 (97)	19 (483)

NOTE: Read ranges are for specific element sizes as listed in the tables. Read ranges can extend to an infinite distance beyond the tables by increasing element sizes.

