M = 2



ACTUAL SIZE SHOWN Height: 0.85" (21.6 mm)

Ultra-Compact CCD Reader

The user-friendly MS-2 is a fully packaged CCD reader, offering easy integration and several configurations to meet a variety of needs. Advanced CCD technology is coupled with worldclass algorithms to ensure easy and accurate decoding of small, damaged or poorly printed codes.

High performance and flexibility make the MS-2 the optimal embedded reader for reading difficult codes.

Compact & Lightweight

The 1.75" (44.5 mm) square by 0.85" (21.6 mm) tall reader weighs less than 2 ounces (57 g) for easy mounting onto robotic equipment or into tight spaces.

Performance Indicators

Performance indicators include lluminated reader status LEDs on top of the reader, and an audible "good read" beeper.

Flexible Communication

MS-2 is available in two interface options: USB or RS-232.

Versatility

Low and high density scan angle versions provide versatile configurations for a wide range of applications.

Reading Capabilities

The MS-2 can easily read the most difficult codes, and excels at reading on highly reflective surfaces.

Application Examples

- · Clinical instruments
- ·Bank ATMs
- Parking kiosks
- ·Point-of-sale terminals
- Robotics

MS-2: At a Glance

· Scans/second: up to 530

Low 5V Power Draw

IP54 Enclosure

ESP

USB. RS-232 Interface Options

• Read Range: 0.8 to 12.8" (20 to 325 mm)

MS-2: Available Codes

Linear



Stacked



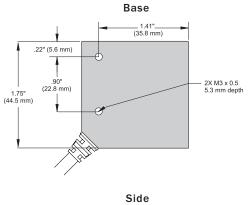


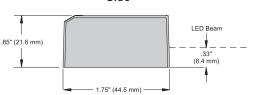


- ESP[®] Easy Setup Program: Single-point
- software provides quick and easy setup and configuration of all Microscan readers.

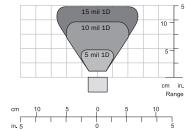
For more information onthis product, visit www.microscan.com.

MS-2 CCD Reader Specifications and Options

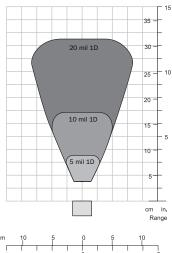




HIGH DENSITY FIELDS OF VIEW







Note: Nominal dimensions shown. Typical tolerances apply.

MECHANICAL

Height: 0.85" (21.6 mm) Width: 1.75" (44.5 mm) Length: 1.75" (44.5 mm) Weight: 2 oz. (57 g)

DESIGN

Flash Memory Sensor:

CCD linear image sensor **Optics:** 660 nm visible LED Bright and sharp scan line

SCANNING PERFORMANCE

Scan Rate: Up to 530 per second Decode Rate: Up to 55 per second Min. X Dimension: Down to 3.3 mil (0.084 mm) on Code 39 Depth of Field: 0.8 to 12.8" (20 to 325 mm) Barcode Width: Up to 7" (178 mm) on 20 mil (0.5 mm) resolution code

COMMUNICATION

Interface: RS-232, USB 1.1 (keyboard mode only); Note: Virtual comm. is not supported

Electrical

Power: 5V +/-5%, 300 mV p-p max ripple, 150 mA @ 5 VDC (typ.) **Start Up Time:** 175 ms

SYMBOLOGIES

UPC (E&A), EAN, Code 39, Code 128, UCC EAN 128, I 2 of 5 (Interleaved, Industrial and Standard), Codabar, Code 93, Plessey, GS1 Databar, PDF417, China Postal Code

ENVIRONMENTAL CHARACTERISTICS

Operating Temperature: -20 to 50° C (-4 to 122° F) Storage Temperature: -30 to 60° C (-22 to 140° F) Relative Humidity: 20% to 85% (non-condensing)

Ambient Light: Works in any lighting conditions, from 0 to 70,000 lux Shock: 2000G Vibration: 50G r.m.s

CABLE AND CONNECTOR

Type: 3 ft. cable terminated with 15-pin HD D-sub socket or USB type A connector

PIN ASSIGNMENTS 15-PIN HD D-SUB SOCKET CONNECTOR

| Pin _{No.} | Decoded Operation | In/Out |
|-----------------------|-------------------|--------|
| 1 | VCC | In |
| 2 | TXD | Out |
| 3 | RXD | In |
| 4 | GND | |
| 5 | N/C | |
| 6 | RTS | Out |
| 7 | Beeper | Out |
| 8 | N/C | |
| 9 | Trigger | In |
| 10 | CTS | In |
| 11 | USB D (-) | I/0 |
| 12 | N/C | |
| 13 | Chassis GND | |
| 14 | USB D (+) | I/0 |
| 15 | N/C | |

CE MARK

Immunity Designed For: EN 55024:98 ITE Immunity Standard Radiated and Conducted Emissions Designed For:

EN 55022:98 ITE Disturbances Class B

DISCRETE I/O

Trigger Input: 0.0 - 5.0V (Active Iow) RS-232 Inputs: +/- 15V Signal Outputs:

Beeper/USB Drive: 4.7 to 5.0V max (High state—4mA source/4mA sink max) RS-232 Outputs: +/- 5.0V typ.



READ RANGES

| Narrow-Bar | Read Range | Scan Width | | |
|------------------|-----------------------------|--------------------------------|--|--|
| HIGH DENSITY | | | | |
| .005" (0.127 mm) | 0.4 to 1.9" (10 to 48 mm) | 2.2" (56 mm) @ 1.4" (36 mm) | | |
| .010" (0.254 mm) | 0.4 to 3.9" (10 to 99 mm) | 4.3" (109 mm) @ 3.0" (76 mm) | | |
| .015" (0.38 mm) | 0.4 to 4.9" (10 to 124 mm) | 5.0" (127 mm) @ 4.3" (109 mm) | | |
| LOW DENSITY | | | | |
| .005" (0.127 mm) | 1.6 to 3.4" (36 to 84 mm) | 2.2" (56 mm) @ 2.8" (71 mm) | | |
| .010" (0.254 mm) | 1.6 to 6.8" (36 to 188 mm) | 3.9" (99 mm) @ 5.8" (147 mm) | | |
| .020" (0.508 mm) | 1.6 to 12.4" (36 to 325 mm) | 6.7" (170 mm) @ 10.8" (274 mm) | | |

SAFETY CERTIFICATIONS DESIGNED FOR FCC, CE

ROHS/WEEE COMPLIANT

ISO CERTIFICATION

Certified ISO 9001:2008 Quality Management System

©2012 Microscan Systems, Inc. SP016J 04/12 Read Range and other performance data is determined using high quality Grade A symbols per ISO/IEC 15415 and ISO/IEC 15416 in a 25° C environment. For application-specific Read Range results, testing should be performed with symbols used in the actual application. Microscan Applications Engineering is available to assist with evaluations. Results may vary depending on symbol quality. Warranty–One year limited warranty on parts and labor. Free extended 3 year warranty upon online product registration.

MICROSCAN.

Microscan Systems Inc. Tel 425 226 5700 / 800 251 7711 Fax 425 226 8250

Microscan Europe

Tel 31 172 423360 / Fax 31 172 423366 Microscan Asia Pacific

Tel 65 6846 1214 / Fax 65 6846 4641

www.microscan.com

Product Information: info@microscan.com Technical Support: helpdesk@microscan.com